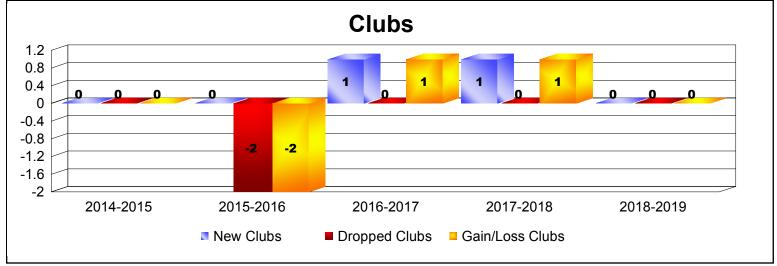
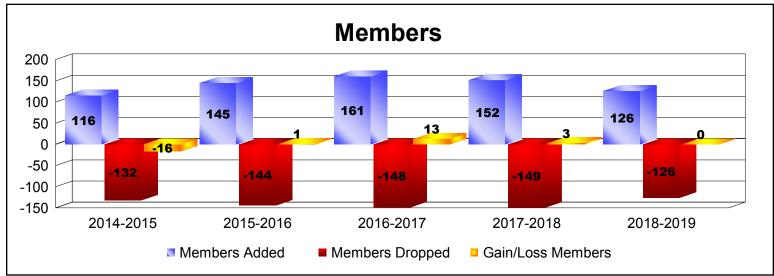
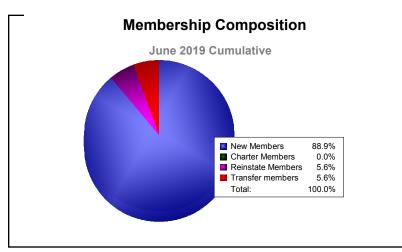
District A 12

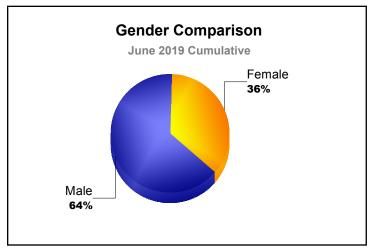
As of June 2019 Cumulative

Year	New Clubs	Dropped Clubs	Gain/ Loss Clubs	New Members	Charter Members	Reinstate Members	Transfer Members	Total Member Added	Total Members Dropped	Gain/ Loss Members
2014-2015	0	0	0	98	1	5	12	116	-132	-16
2015-2016	0	-2	-2	129	0	4	12	145	-144	1
2016-2017	1	0	1	128	20	3	10	161	-148	13
2017-2018	1	0	1	111	24	1	16	152	-149	3
2018-2019	0	0	0	112	0	7	7	126	-126	0
Average	0	0	0	116	9	4	11	140	-140	0









MBR0065 Page 1 of 1 10/3/2019 3:11:40PM